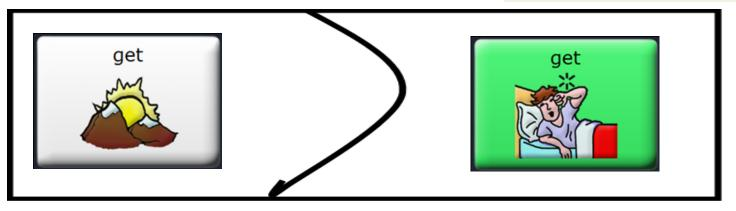
800-262-1984 www.prentrom.com

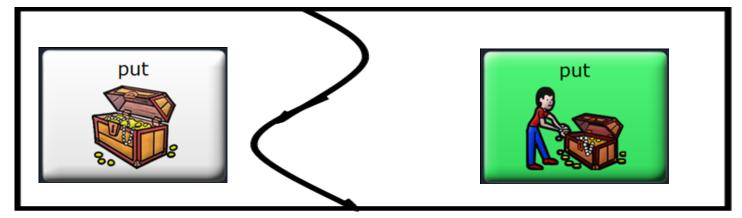
October 2020

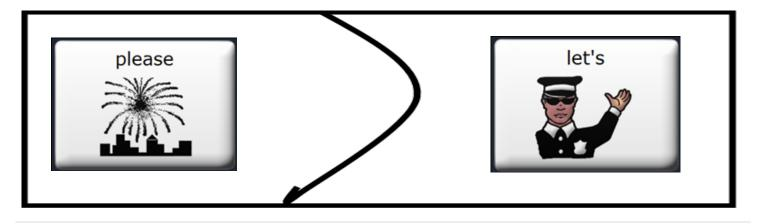
Use these puzzle cards to practice saying the words for this month's How to Make a Monster activity. Cut out each set and put them together. Print on card stock for sturdier puzzle pieces and laminate them. After you put each word together, say it on the speech-generating device. Once you put all of the words together, make simple phrases with them. LAMP WFL 84 Full How to Make a Monster Puzzle Cards



CP PRC







Visit our website at **www.prentrom.com** for product information. Follow us on Facebook at **facebook.com/PRCbrand** Examples are made with LAMP Words For Life 84 Full Vocabulary